

Optimizing Financial Health:
A Deep Dive into Maine Nursing Facility
Cost Data & Key Operating Indicators

Olga Gross-Balzano | Melissa Baez



Learning objectives



- Discuss Medicaid occupancy and reimbursement trends
- Gain deeper understanding of Maine NF cost data trends
- Gain insight into key operating indicators to navigate rate reform



Data trends analysis

Focus areas

Occupancy and Medicaid reimbursement

- Medicare program profitability and utilization (census days)
- Medicaid program cost and reimbursement
 - Maine NF
 - Maine NF based RCF

Labor trends

- Maine staffing data
- Contract labor utilization
- Turnover

Other trends

 Licensed providers and licensed beds configuration changes





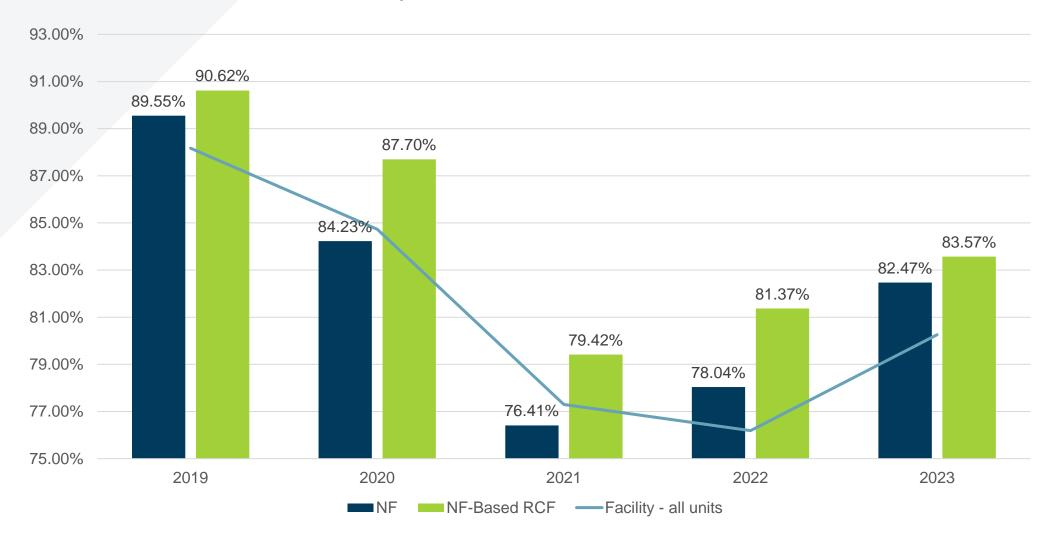


■ Occupancy and Medicaid reimbursement trends

Occupancy trends – NF and NF-Based RCFs



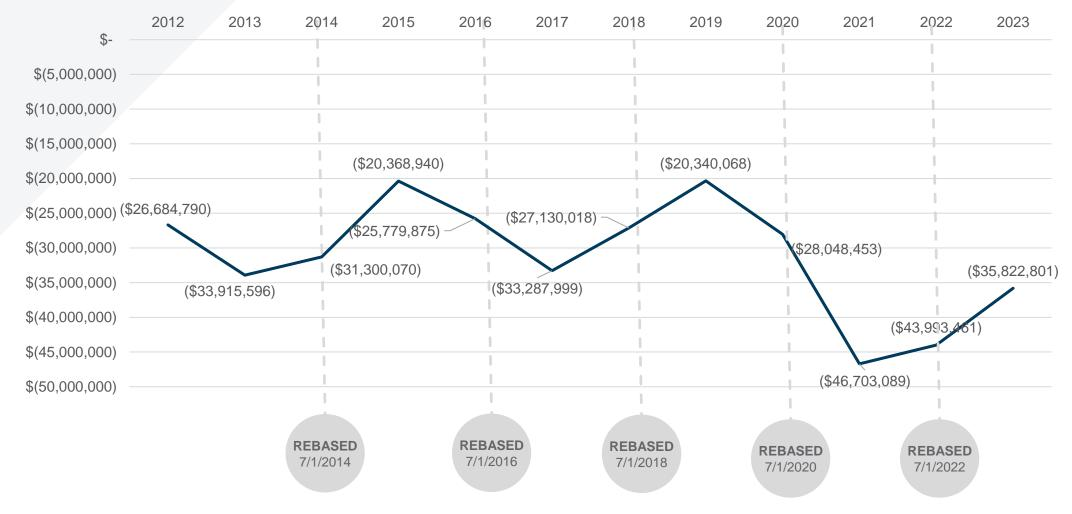
Data Source - As-filed Medicaid cost reports, 2019 - 2023





Industry trends

Maine nursing facility Medicaid shortfall – Currently operating facilities

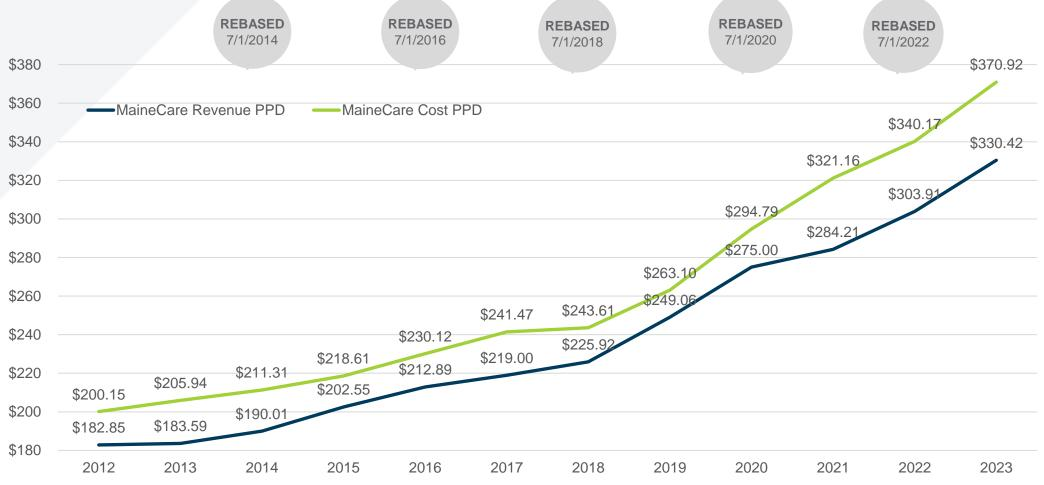




- Source As Filed MaineCare Nursing Facility Cost Reports, 2012 2023
- 2022 data reflects an increase in HMCU, use of supplemental funding, and occupancy penalty waiver
- · Remaining shortfall after reduction of costs covered by supplemental payments and ECA

Industry trends

Nursing facility – MaineCare revenue and cost per patient day (PPD)





Source – As Filed MaineCare Nursing Facility Cost Reports, 2012 – 2023

[·] Costs after application of supplemental payments and ECA

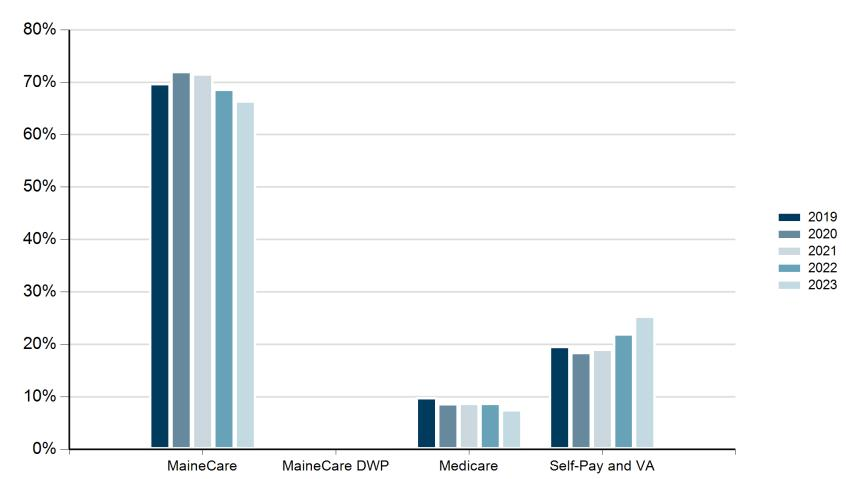


Higher number is preferable

Payor mix – SNF/NF units and facility

Data source – As-filed Medicaid cost reports, 2019 – 2023

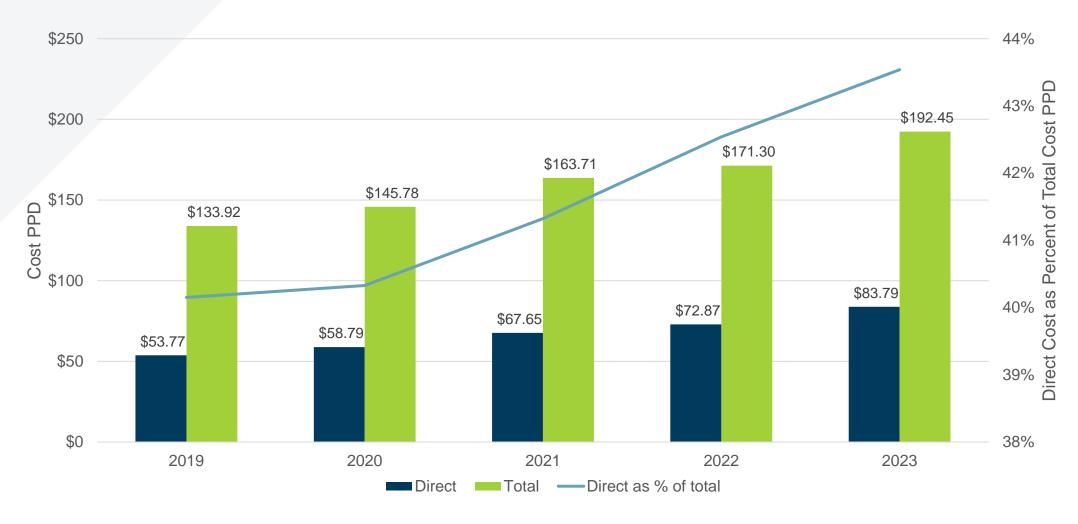
Trending of Nursing Facility Resident Days by Payor Type





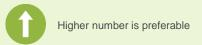
Maine trends – NF-based RCF Appendix C allowable costs

Data source – As-filed Medicaid cost reports, 2019 – 2023

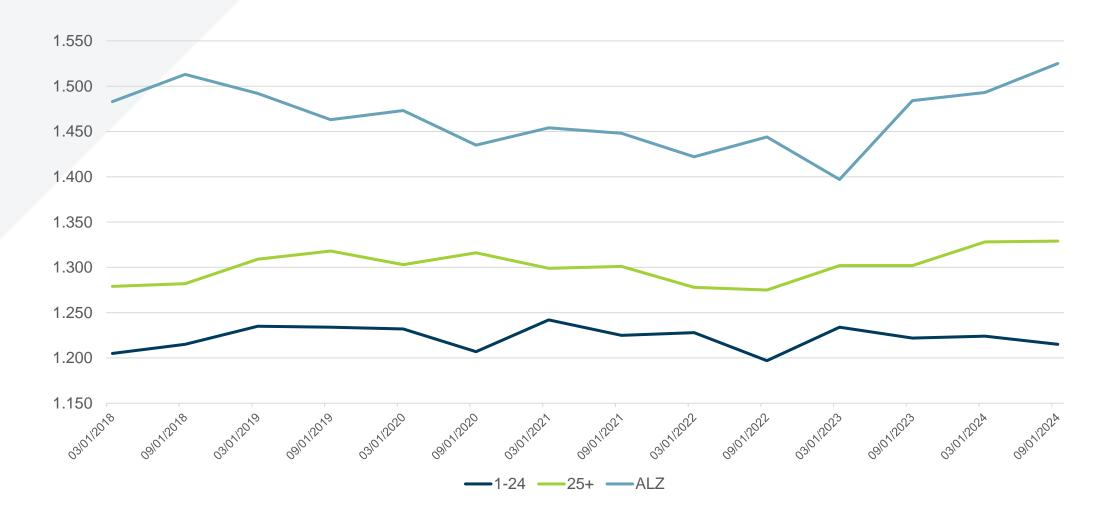




MaineCare reimbursement — RCF case mix trending



Data source – MDS submissions, Appendix C PNMIs, Muskie School





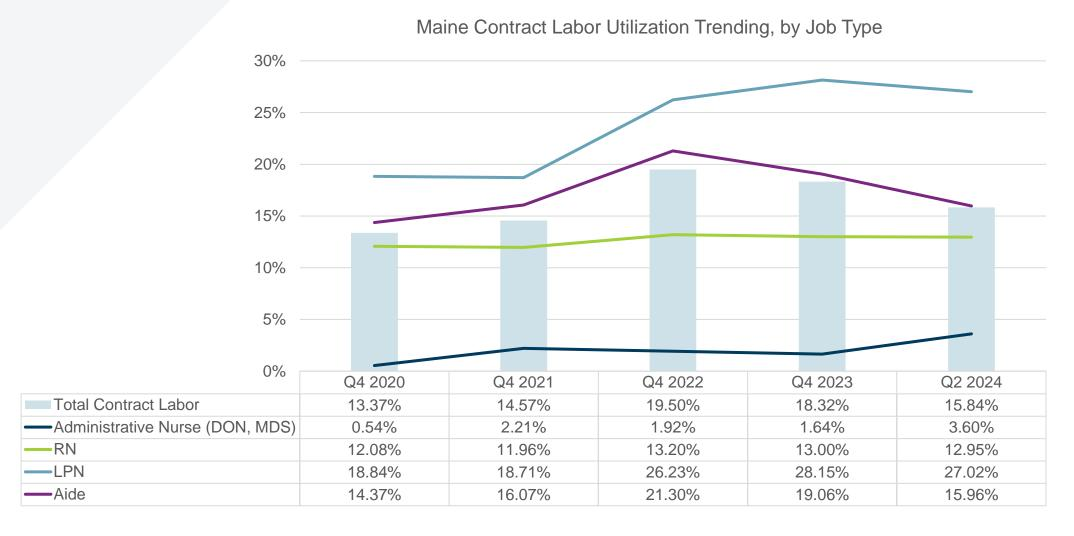




Labor trends

Contract labor utilization – Maine (currently operating facilities)

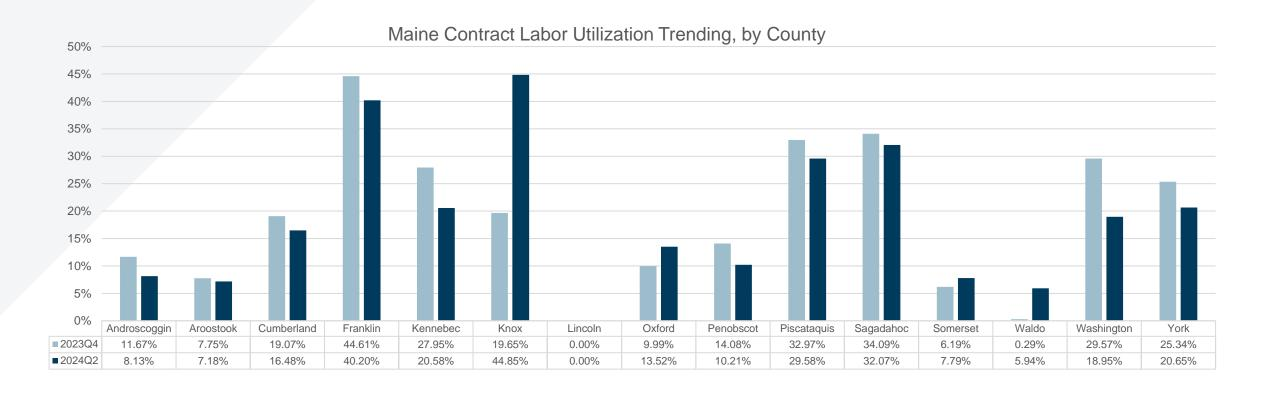
Data source – CMS PBJ File, updated October 14, 2024





Contract labor utilization – Maine (currently operating facilities)

Data source - CMS PBJ File, updated October 14, 2024





Actual operating contract labor cost PPD – Maine facilities

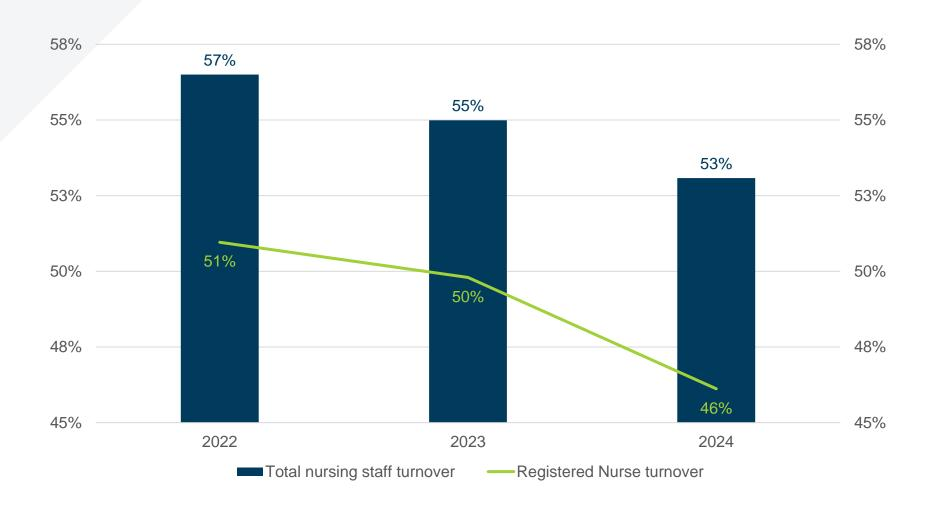
Data source – As-filed Medicaid cost reports, 2019 - 2023





Staffing turnover – Maine nursing facilities

Data source - CMS PBJ File, updated October 14, 2024



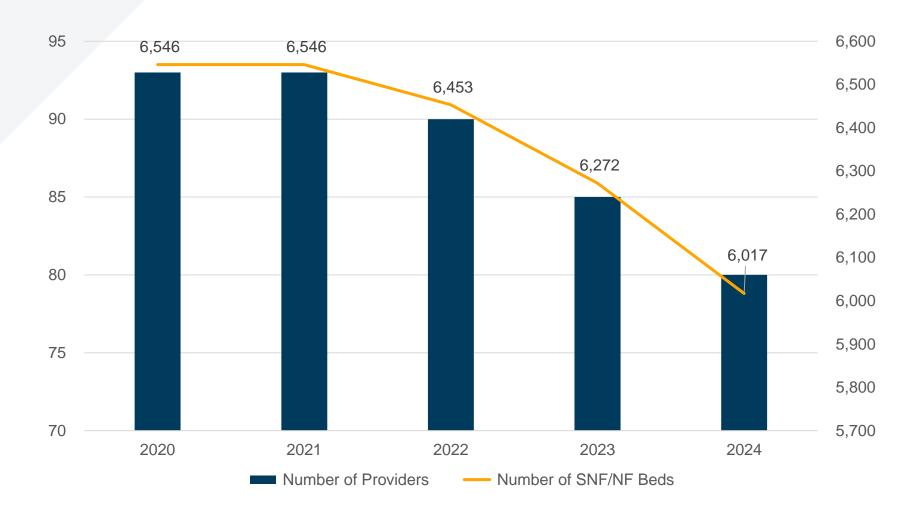




Other trends

Number of nursing facilities by fiscal year

Data source – As-filed Medicaid cost reports, 2019 – 2023







Rate reform

- ▲ NF reimbursement methodology change
- Upcoming value-based purchasing rate adjustments
- Cost reporting considerations

Senior Living Benchmarking Portal

Access a carefully curated, comprehensive set of financial benchmarking reports in our self-service portal.



Scan the QR code to learn more, or visit

berrydunn.com/stay-current





Melissa Baez

Manager

Berry, Dunn, McNeil & Parker, LLC 207.541.2347

mbaez@berrydunn.com

Olga Gross-Balzano, CPA, NHA, PMP®

Senior Manager

Berry, Dunn, McNeil & Parker, LLC 207.842.8025

ogross-balzano@berrydunn.com



BerryDunn is the brand name under which Berry, Dunn, McNeil & Parker, LLC and BDMP Assurance, LLP, independently owned entities, provide services. Berry, Dunn, McNeil & Parker, LLC provides tax, advisory, and consulting services. BDMP Assurance, LLP, a licensed CPA firm, provides attest services.

berrydunn.com